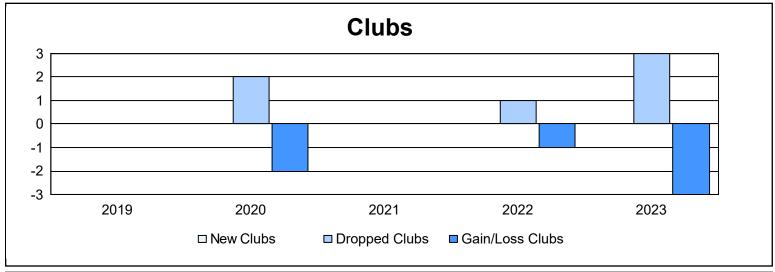
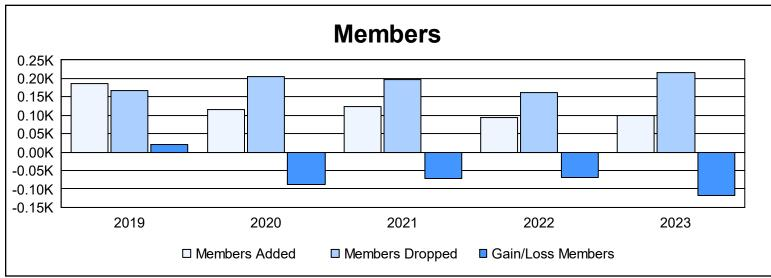
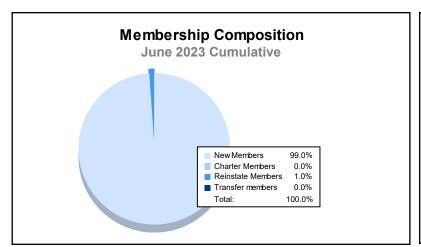
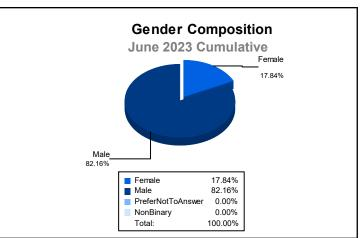
District 335 D As of June 2023 Cumulative

Year	New Clubs	Dropped Clubs	Gain/ Loss Clubs	New Members	Charter Members	Reinstate Members	Transfer Members	Total Member Added	Total Members Dropped	Gain/ Loss Members
2018-2019	0	0	0	183	0	1	2	186	166	20
2019-2020	0	2	-2	101	1	6	8	116	205	-89
2020-2021	0	0	0	120	0	3	0	123	196	-73
2021-2022	0	1	-1	90	0	3	1	94	163	-69
2022-2023	0	3	-3	98	0	1	0	99	216	-117
Average	0	1	-1	118	0	3	2	124	189	-66









MBR0065 Page 2 of 2 5/10/2024 0:27:12PM